SBAC.EDU/REZONING



REZONING

ALACHUA COUNTY PUBLIC SCHOOLS



Table Of Contents







lology >> Considerations

y Important Dates

Objectives

Align Student Enrollment with School Capacity Considering current and projected enrollment (including

active development)



- Facilities
- Transportation
- Personnel

Methodology Constraints used to make decisions about determining zone lines

Transportation Challenges

School Capacity

Magnet/Program Enrollment

School Capacity



Legend for Elementary, Middle, and High School Charts

accounted for in projections (green columns)not portables.Data from February 2023 (90%+)10-Day Count across the school districtdata from 2023 FTE (2/10/23)respective enrollmen for each program
--

DISTRICT TOTAL

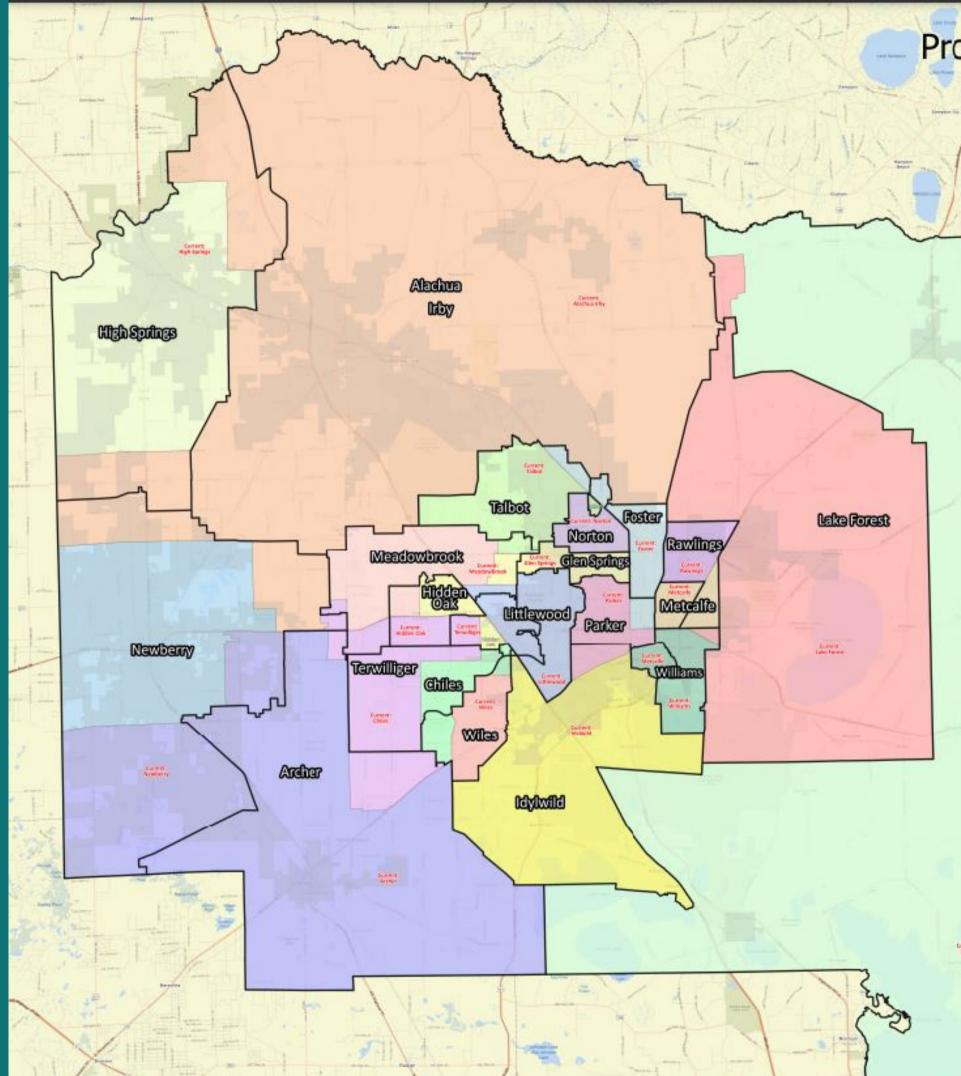
Total number of students enrolled by school year for the school district, not including PK, center schools, or non-zoned schools.

ELEMENTARY SCHOOL ENROLLMENT & CAPACITY												
School	Capacity "Not including portables, center/non-zoned schools, or unused sites (i.e. Duval, Prarie View, and Old Terwiliger)	# Enrolled (22-23) *Hs of 2/10/25	% Enrolled (22-23) *As of 2/10/23	# Enrolled (23-24) *As of 8/24/23	% Enrolled (23-24) "As of 8/24	Students Currently Attending a Zoned School in the Proposed Zone (24-25) "Projected public school enrollment	% Projected Enrollment (24-25)	ALL Students Living in the Proposed Zone (24-25) "includes children who may use vouchers, attend private, charter, home or virtual school, etc.	Magnets (Grade Level)	Current Magnet Enrollment (23-24)		
Alachua (3-5)	326	525	161%	320	98%	475	146%	625		-20 X		
Archer	489	457	93%	426	87%	396	81%	447	Gifted and Talented Studies (3-5)	114		
Chiles	727	748	103%	680	94%	660	91%	715		S.S. (424-4)		
Foster	467	457	98%	395	85%	415	89%	471	STEM (3-5)	79		
Glen Springs	463	431	93%	441	95%	429	93%	507		28 T		
Hidden Oak	744	790	106%	726	98%	790	106%	861				
High Springs (K-I	1,009	987	98%	942	93%	848 560 K-5th Grade / 288 6-8th Grade	84%	959 635 K-5th Grade / 324 6-8th Grade				
ldylwild	662	514	78%	600	91%	631	95%	784				
Irby (K-2)	536	381	71%	349	65%	418	78%	563		23		
Lake Forest	598	334	56%	278	46%	497	83%	662				
Littlevood	588	724	123%	696	118%	799	136%	886				
Meadowbrook	758	874	115%	867	114%	724	96%	790				
Metcalfe	624	467	75%	433	69%	403	65%	528	STEAM(K-5)	19		
Newberry ES (K-4	471	665	141%	627	133%	602 K-5th Gr. <i>1</i> 490 K-4th Gr.	128% K-5th Gr. 104% K-4th Gr.	682 K-5th Gr./ 552 K-4th Gr.				
Norton	669	595	89%	537	80%	459	69%	560				
Parker	489	520	106%	490	100%	323	66%	383	"ESOL Center			
Rawlings	427	427	100%	399	93%	338	79%	456	Center for Fine Arts (K-5)	12		
Shell	366	349	95%	303	83%	337	92%	426				
Talbot	726	658	91%	617	85%	706	97%	782		S.4		
Terwilliger	962	618	64%	603	63%	618	64%	725	Dual Language Immersion (K-1)	51		
Wiles	725	872	120%	812	112%	821	113%	924		-e		
Williams	590	479	81%	454	77%.	483	82%	583	Williams Magnet (2-5)	140		
DISTRICT TOTAL	13,416	12,872		11,995	5	12,172	83 	14,319	15 14430 T 1451 1440	415		

				MIDDL	SCHOOL B	INROLLMENT & CA	PACITY			
School	Capacity "Not including portables, center/non- zoned schools, or unused sites (i.e. Duval, Prarie View, and Old Terwiliger)	# Enrolled (22-23) *As of 2/10/23	% Enrolled (22-23) 'As of 2/10/23	# Enrolled (23-24) "As of 8/24/23	% Enrolled (23-24) 'As of 8/24/23	Students Currently Attending a Zoned School in the Proposed Zone (24-25) "Projected public school enrollment "Does not include center or non-zoned schools	% Projected Enrollment (24-25)	ALL Students Living in the Proposed Zone (24-25) "includes children who may use vouchers, attend private, charter, home or virtual school, etc.	Magnets (Grade Level)	Current Magnet Enrollment (23-24)
		and the	ananan a	Cartonia -	12.020	10000	1000		Academy of Technology	0.0000
Bishop	1,075	837	78%	842	78%	547	51%	636	and Advanced Studies	352
Fort Clarke	871	955	110%	901	103%	1035	119%	1128		
Hawthorne (6-12)	660	457	69%	486	74%	460 (208 middle / 252 high)	70%	551 (248 middle / 303 high)	Agribusiness (HS Only)	
High Springs (K-8)	1,009	987	98%	942	93%	848 560 K-5th Grade / 288 6-8th Grade	84%	959 635 K-5th Grade / 324 6-8th Grade		
Kanapaha	1,166	1,105	95%	1,065	91%	1124	96%	1249		
Lincoln	1,053	722	69%	702	67%	602	57%	714	The Lyceum (6-8)	350
Mebane	788	336	43%	382	48%	576	73%	751	Biomedical Mustangs (6-7)	41
Oak View (5-8)	1,063	974	92%	947	89%	6336-8th Grade / 7455-8th Grade, including 112 Newberry Elem Zone 5th Graders	70%	Grade/ 8335- 8th Grade, including 130 Newberry Elem Zone 5th	Center for Advanced Academics and Technology (6-8)	186
Westwood	1,112	844	76%	786	71%	1102	99%	1278	"ESCL Center	100
DISTRICT TOTAL	8,797	7,217		7,053		7,039		8,099	Contrast, Researchers, Marcola, Researcher, M., 2011, Res 2011, 2011	929

	HIGH SCHOOL ENROLLMENT & CAPACITY												
School	Capacity "Not including portables, center/non- zoned schools, or unused sites (i.e. Duval, Prarie View, and Old Terwiliger)	# Enrolled (22-23) "As of 2/10/23 "Includes Dual Enrollment	% Enrolled (22-23) "As of 2/10/23 "Includes Dual Enrollment	# Enrolled (23-24) "As of 8/24/23 "Includes Dual Enrollment	% Enrolled (23-24) "As of 8/24/23 "Includes Dual Enrollment	Students Currently Attending a Zoned School in the Proposed Zone (24-25) 'Projected public school enrollment	% Projected Enrollment (24-25)	ALL Students Living in the Proposed Zone (24-25) "Includes children who may use vouchers, attend private, charter, home or virtual school, etc.	Magnets (9th-12th Grade) Except Media @ PAM, 9th Only	Current Magnet Enrollment (23-24)			
Buchholz	2,006	2,489	124%	2,463	123%	2233	1111%	2560	Entrepreneurship Finance	(686) 3387348			
Eastside	1,952	1,208	62%	1,236	63%	1195	61%	1540	International Baccalaureate Culinary Arts Both Programs (IB & Culinary)	(446) 380757715			
Gainesville	1,926	1,804	94%	1,778	92%	1879	98%	2277	Cambridge Future Teachers Health Professions Multi Prog (Cambridge + FTA/HP) <i>ESOL Center</i>	(597) 3407687 105784			
Hawthorne (6-12)	660	457	69%	486 (209 middle / 277 high)	74%	460 (208 middle / 252 high)	70%	551 (248 middle / 303 high)	Agribusiness	46			
Loften (PAM)	508	268	53%	315	62%	Non-Zoned School	Non-Zoned School	Non-Zoned School	Automotive Technology Fire & EMS Gaming & Mobile Apps Graphic Art & Design Media Production Technology (9) Robotics & Engineering	(317) 457517737 80719749			
Newberry HS	671	705	105%	746	111%	660	98%	784	Criminal Justice (9–12)	128			
Santa Fe	1,291	1,141	88%	1,151	89%	1268	98%	1458	Agriscience Veterinary Assisting Biotechnology	(243) 537 1177 73			
DISTRICT TOTAL	9,014	8,072	8			7,695		9,170		2,463			

2024-2025 SY Maps (Projected Zones) > Elementary, Middle, and High



Proposed Elementary School Rezone 2024-2025 School Year

Municipality Limits

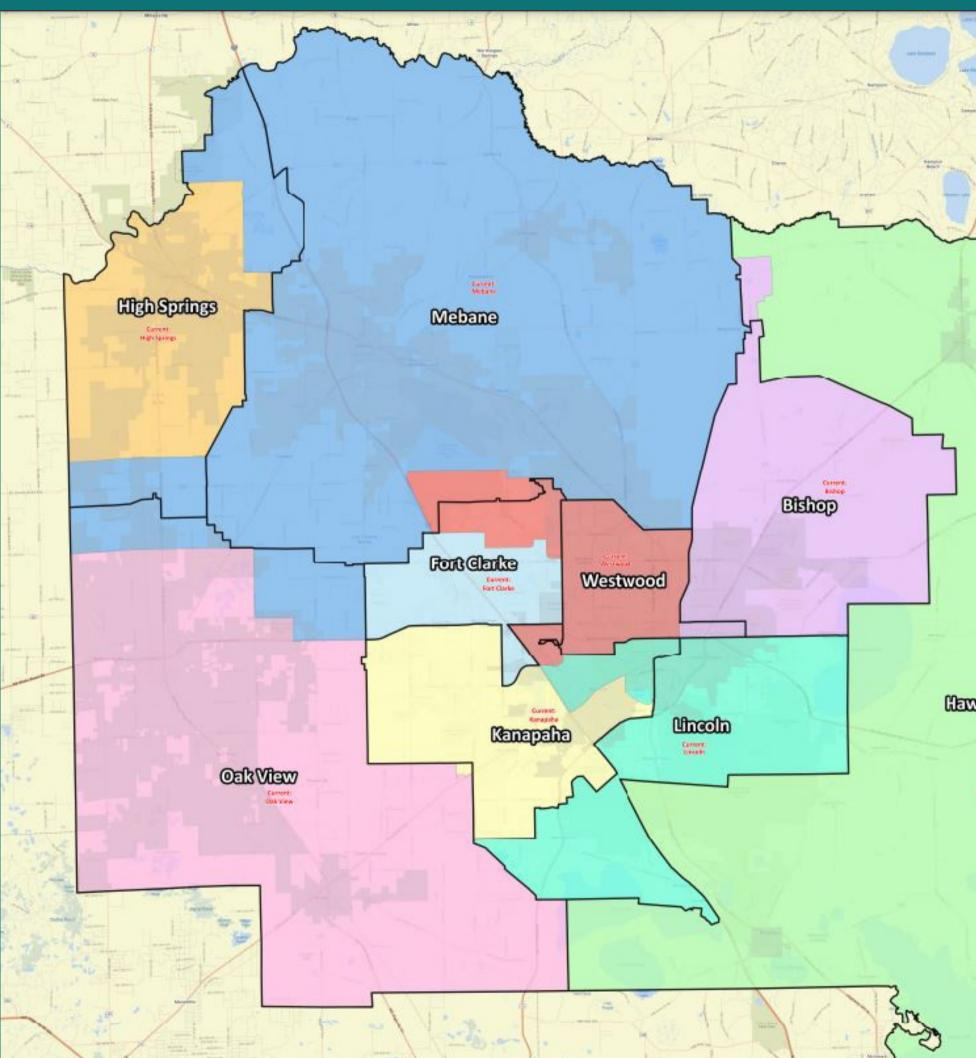
1

Current Elementary School Zones

Proposed Elementary School Zones Alachua Elementary School Archer Elementary School **Chiles Elementary School Foster Elementary School Glen Springs Elementary School Hidden Oak Elementary School** High Springs Elementary And Middle School **Idylwild Elementary School Irby Elementary School** Lake Forest Elementary School Littlewood Elementary School Meadowbrcok Elementary School Metcalfe Elementary School **New Terwilliger Elementary School Newberry Elementary School Norton Elementary School Parker Elementary School Rawlings Elementary School** Shell Elementary School **Talbot Elementary School** Wiles Elementary School Williams Elementary School

Shell

man



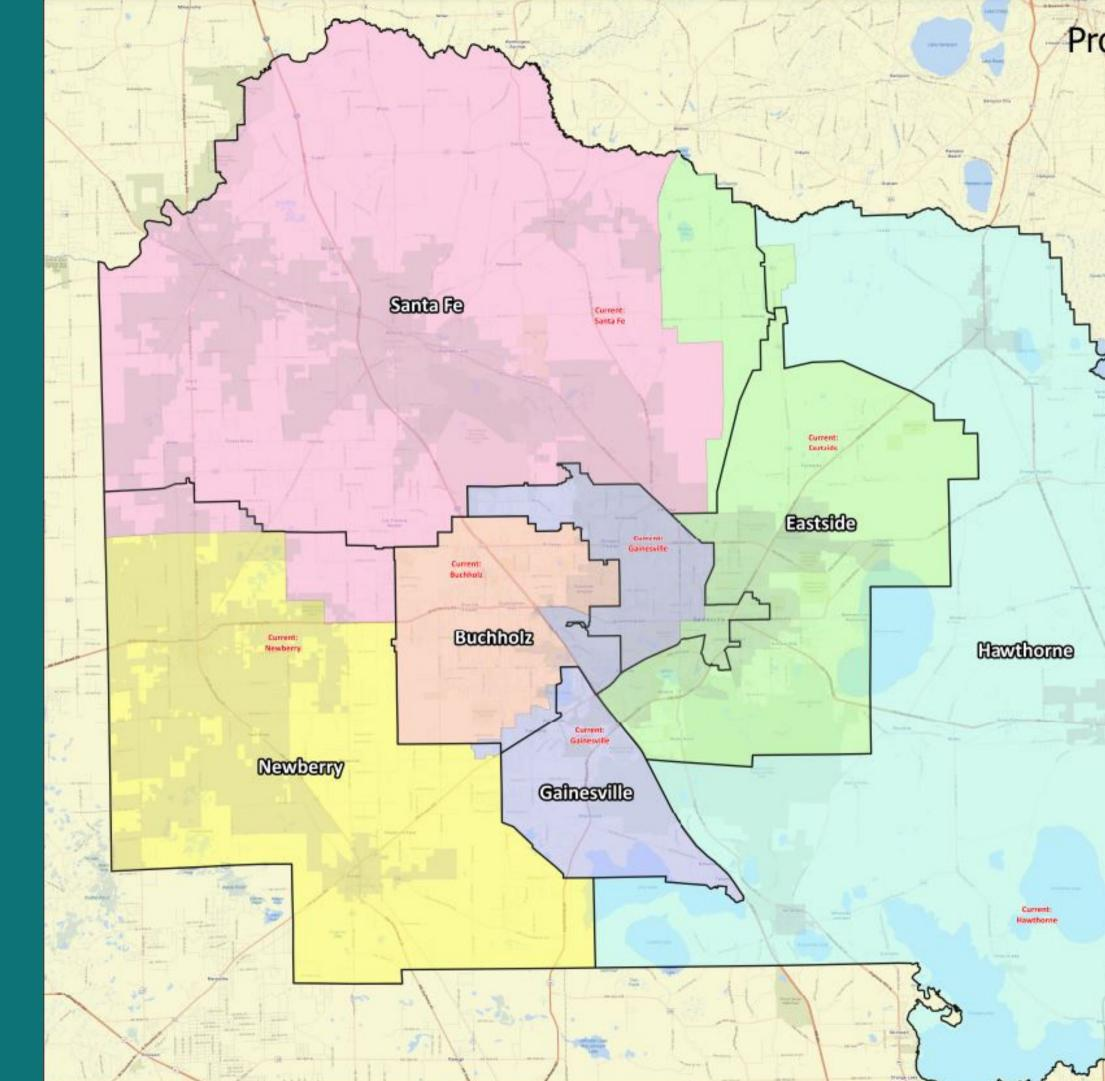
Proposed Middle School Rezone 2024-2025 School Year

Hawthome

a

Current: Howtheres

Municipality Limits
Current Middle School Zones
Proposed Middle School Zones
Bishop Middle School
Fort Clarke Middle School
Hawthorne Jr./Sr. High School
High Springs Community School
Kanapaha Middle School
Lincoln Middle School
Oak View Middle School
Westwood Middle School
Westwood Middle School



Proposed High School Rezone 2024-2025 School Year

S.

Jose

Municipality Limits

Current High School Zones

Proposed High School Zones Buchholz High School Eastside High School Gainesville High School

Hawthorne Jr./Senior High School

Newberry High School

Santa Fe High School

Considerations



- Littlewood Elementary School (Reopens 2025-2026 SY, increased seat count available)
- Westwood Middle School (2024-2025 SY)



Probable Impacts on Enrollment Data

- Expansion of School Voucher Program
- Increase in Number of Charter Schools
- Home School
- Private School
- Virtual School
- Magnet Programs / Dual Enrollment
 - Reduce seat allotments for incoming freshmen
 - Review and revise procedures



Revisit Objectives and Anticipated Outcomes



 Considering current and projected enrollment (including active development)



- Facilities
- Transportation
- Personnel

Community Input Sessions

August 22, 5:30 pm Hawthorne MS/HS Auditorium August 24, 5:30 pm Howard Bishop MS Cafeteria August 28, 5:30 pm Santa Fe HS Auditorium August 29, 5:30 pm Kanapaha MS Cafeteria October 5, 5:30 pm Newberry HS Auditorium October 10, 5:30 pm Gainesville HS Auditorium



School Board Meeting Dates

- <u>September 19, 6 pm</u>: Regular Board meeting (including first reading of proposed zones)
- October 17, 4 pm: Public Hearing on proposed zones
- <u>November 7 at 6 pm</u>: Regular Board meeting (including second reading/vote on revised attendance zones)



THANK YOU

